

TROPICAL AGRICULTURAL SCIENCE

Journal homepage: http://www.pertanika.upm.edu.my/

Review article

The Role of Soil Clays in Mitigating or Exacerbating Impacts to Fertility in Crude Oil-contaminated Sites

Gerónimo Álvarez-Coronel¹, Verónica-Isidra Domínguez-Rodríguez^{1*}, Randy Howard Adams¹, David Jesús Palma-López² and Joel Zavala-Cruz²

¹División Académica de Ciencias Biológicas, Carretera Villahermosa-Cárdenas Km 0.5, Villahermosa, Tabasco, C. P. 86150, México ²Colegio de Postgraduados, Campus Tabasco, Periférico Carlos A. Molina s/n. AP 24, C. P. 86500,

Cárdenas, Tabasco, México

ABSTRACT

About two-thirds of crude oil is produced in countries with tropical and subtropical climates. Many sites in these regions have been threatened by oil spills that can adversely affect soil physical, chemical and biological properties. In some tropical countries, such as Mexico, Venezuela, India, and Nigeria, studies have been conducted to evaluate the effects of petroleum spills on soil fertility, often by monitoring pasture germination or contaminant toxicity. It has been observed that most common impacts to petroleum-contaminated soil occur by two mechanisms: a) by the formation of a thin layer of hydrocarbons on soil particles that results in a reduction in field capacity and causes soil water repellency; and b) by the formation of macro-aggregates (agglomeration) of fine soil particles into coarse particles, thus causing compaction and reduced porosity in the soil. In these studies, it appears that the type and quantity of soil clays influence how severe these impacts may be, being mitigated in the presence of higher contents of smectite clays and being more intense in soils with other fine materials (silts, kaolinite clays, Fe/Al oxides). However,

ARTICLE INFO

Article history: Received: 22 October 2019 Accepted: 03 February 2020 Published: 25 May 2020

E-mail addresses:

ing.alvarezcoronel@gmail.com (Gerónimo Álvarez-Coronel) tazvro@gmail.com (Verónica-Isidra Domínguez-Rodríguez) drrandocan@hotmail.com (Randy Howard Adams) dapalma@colpos.mx (David Jesús Palma-López) zavala_cruz@colpos.mx (Joel Zavala-Cruz) * Corresponding author these results have been observed as circumstantial evidence in natural soils. To better understand the relationship between petroleum hydrocarbons and soil clays, an artificial soil system is suggested in which the type and amount of soil clay can be controlled.

Keywords: Compaction, kaolinite, petroleum, smectite, tropics, toxicity, water-repellency

ISSN: 1511-3701 e-ISSN: 2231-8542

INTRODUCTION

In this article, the interaction between the type and amount of clay in soil, with respect to negative impacts to soil fertility caused by petroleum hydrocarbon contamination was discussed, especially with respect to water repellency, compaction and toxicity, and a strategy for investigating these interactions systematically in an artificial soil system was proposed.

Petroleum Production in Tropical and Subtropical Regions and Environmental Regulation

The petroleum industry one of the industries that causes considerable impacts to agriculture and livestock raising (Palma-Cruz et al., 2016). According to the International Energy Agency (IEA) (2016), in 2016 almost two-thirds of petroleum was produced in countries with tropical and subtropical climates (Figure 1). These include countries in the tropics with land-based operations and nearby areas with subtropical climates and petroleum production.

In Mexico, as in other parts of the world, environmental regulations are only developed with respect to the concentration of hydrocarbons in the soil, without regard to the types of soil and the potential impacts (Hernández-Valencia & Mager, 2003; Louisiana Department of Nature Resources [LDNR], 1986; McMillen et al., 2002; Michelsen & Petito Boyce, 1993; Secretaria de Medio Ambiente y Recursos Naturales [SEMARNAT], 2013). This focus on hydrocarbon concentration exclusively, is

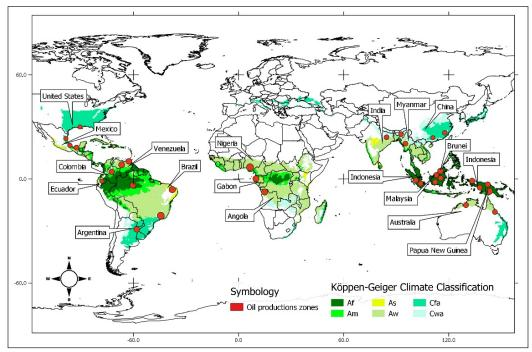


Figure 1. Petroleum producing areas in tropical and subtropical regions. Adapted from Rubel and Kottex (2010) using QGIS ver. 3.8. Open code free access to geographical information system (GIS)

Pertanika J. Trop. Agric. Sc. 43 (2): 119 - 139 (2020)

based on the supposition that the primary impacts of petroleum in soil are toxicity and potential to leach hydrocarbons to groundwater. However, it has been shown that there are other impacts to soil fertility caused by petroleum hydrocarbons that affect the ability of the soil to maintain a vegetative cover and to be agriculturally productive (Adams et al., 2015; Guzmán-Osorio & Adams, 2015; Marín-García et al., 2015). It is worth mentioning that the personnel in environmental agencies are generally ignorant of the behavior of hydrocarbons in the soil. Thus, essential criteria for the conservation of fertility in petroleum contaminated soils have been overlooked when proposing methods for evaluating site contamination and the effectiveness of remediation projects.

Effects of Petroleum on Soil Surfaces and Significance for Fertility in Tropical Regions

Certain molecules in petroleum are of very low toxicity, but cause changes in the chemical and physical properties of the soil. They are more prevalent in heavy crude or old spills with weathered oil (Adams et al., 2008a). These contaminants cover soil particle surfaces, interfering in the normal soil-water-plant relationship, causing water repellency and reduced moisture content at field capacity.

Tropical regions have intense sunlight, high temperatures and humid climates, favorable for the natural processes involved in petroleum weathering–volatilization, photolysis, partial biodegradation, chemical oxidation/condensation, and sequestration in soil clays and organic material. Thus, in the tropics these kinds of hydrocarbon molecules are most likely to be produced, have the greatest effect on soil surfaces and fertility, and negatively impact agriculture and cattle-raising (Adams et al., 2008a; Ndimele et al., 2018).

In Mexico, Venezuela, India, and Nigeria research has been carried out to evaluate the effects of petroleum on soil fertility using a grass seed-germination bioassay or contaminant toxicity assay (Barua et al., 2011; Hernández-Valencia et al., 2017; Osuji & Nwoye, 2007; Oyedeji et al., 2012; Vázquez-Luna et al., 2010). This helps in understanding the behavior of these contaminants in soil, and may be an important conceptual tool for decision making concerning the remediation processes of contaminated sites in the tropics. The magnitude of the impacts depends on not only the type and concentration of the oil spilled (Ataikiru & Okerentugba, 2018; Ndimele et al., 2018), but also the kind of soil (De Silva & van Gestel, 2009; Marín-García et al., 2015) (Table 1).

Soil types presented in Table 1 can also be found in other tropical petroleumproducing areas such as the Faja del Orinoco in Venezuela (Hernández-Valencia et al., 2017); in the Niger River Delta in Nigeria (Osuji & Nwoye, 2007); in the upper Assam region in India (Barua et al., 2011); in the southern part of Sumatra (Indonesia) (Yudono et al., 2010); and in regions of Borneo and Papua.

Table 1

Common soils contaminated in the petroleum-producing zone of Southeastern Mexico

Soil type		Description	Clay	
USDA	WRB	- Description	%	Туре
Psamment	Arenosol	Coarse texture, high permeability, low nutrient storage capacity. Found principally in coastal zones (dunes).	Very low (< 3)	NA
Fluvent	Fluvisol	Deep soils with good permeability, medium texture and poor soil horizon development, good superficial drainage, high in nutrients and organic material. Found principally in natural river levees.	Medium (~40 %)	2:1
Vertisol	Vertisol	High concentration of expandable clays. Principally in tropical and subtropical climates. Vegetation is predominately pasture for cattle and/or forest.	High (~60-65%)	2:1
Aquent	Gleysol	Saturated with water for the major part of the year, shallow water table. From low-lying areas in alluvial plains. High organic matter and nutrients.	High (~50-55%)	2:1
Ultisol	Acrisol	Strongly acidic, degraded soils, low base saturation at depth, high concentration of low reactivity clays. Found principally in humid tropical and subtropical areas.	High (~40-50%)	1:1

Note. USDA = United States Department of Agriculture (2014), WRB = World Reference Base for Soil Resource (2014)

It is a key to consider that petroleumcontaminated soils are affected principally by a) by the production of thin hydrocarbon laminates on soil surfaces, that produce reduced field capacity and water repellency; and b) by the formation of macro-aggregates, from the agglomeration of smaller soil particles, affecting porosity and compaction (Figure 2). The importance of soil clays on these processes are discussed in the following sections.

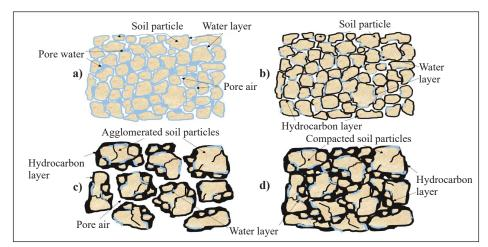


Figure 2. Representation of crude oil impacts to soil: a) clean soil at field capacity; b) contaminated soil-formation of hydrocarbon laminates on particle surfaces; c) formation of macro-aggregates – agglomeration of fine particles; d) compaction of contaminated soil-union of macro-aggregates due to an external force

Importance of Clays in Soil Water Repellency (Production of Crude Oil Laminates)

Soil water repellency prevents soil from moistening (principally at the start of the rainy season), and interrupts the free flow of water through the soil, affecting field capacity and moisture content. The principal cause of repellency is the accumulation of hydrophobic substances on particle surfaces (Hajabbasi, 2016; Jaramillo, 2006). Principally, products resulting from the partial decomposition of vegetable matter (Doerr et al., 2000); due to fires (DeBano, 2000; Dekker & Ritsema, 2000); as well as the contamination from petroleum (Marín-García et al., 2015; Roy & McGill, 1998).

Fertility loss in petroleum contaminated soil begins when hydrocarbons cover soil surfaces (Akinwumi et al., 2014; Litvina et al., 2003; Osuji & Nwoye, 2007; Walter & Omasirichi, 2015). These form a thin layer of hydrocarbons that generate water repellency and reduce the soils' ability to be moistened (Adams et al., 2008b). The normal soil-water relationship is altered and plant productivity affected by the obstruction of roots due to the hydrocarbon layer (Barua et al., 2011; Hernández-Valencia et al., 2017; Li et al., 1997; Quiñones-Aguilar et al., 2003; Figure 2b).

Litvina et al. (2003) developed a conceptual model for this phenomenon in petroleum-contaminated soil (Figure 3). The hydrocarbon layer comprises several components. The mineral component of the soil is overlain and to some extent intermixed with the natural organic (plantderived) components in the soil, by the interaction between the negative charges in soil clays and the positive charges in the soil organic matter (SOM). The SOM is then overlain with partially degraded petroleum hydrocarbons. During the chemical or biodegradation of the hydrocarbons, polar functional groups are produced, such as alcohols, ketones, aldehydes and carboxylic acids. These groups then interact by hydrogen type bonds with similar functional groups in the SOM. The non-polar parts of

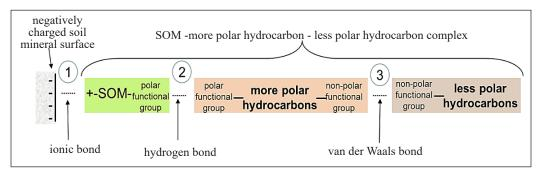


Figure 3. Interaction between soil and petroleum: the soil organic matter – hydrocarbon complex. Developed from Domínguez-Rodríguez and Adams (2011). SOM: Soil Organic Matter. 1) Negative charges in clays are attracted to cationic groups in the SOM. 2) Polar groups in the SOM are attracted by hydrogen-type bonds to polar groups in partially oxidized hydrocarbons. 3) The non-polar functional groups in the partially oxidized hydrocarbons in the mixture, which do not have oxidized groups, by van de Waals type bonds

the partially biodegraded hydrocarbons are then free to interact with the vast majority of non-polar hydrocarbons in the mixture of contaminating oil – by van der Waal forces.

In this model, soils contaminated with hydrocarbon mixtures rich in polar functional groups (such as very heavy crude or weathered oil), would be more apt to from extensive hydrocarbon laminates on the soil surfaces and present more severe water repellency. This is because these kinds of hydrocarbon mixtures have more of the "bridging" compounds that bind the non-polar hydrocarbons to the SOM more effectively. This tendency was confirmed by Morales-Bautista et al. (2016). In agreement with this, the SOM-hydrocarbon complex can be de-stabilized by applying solutions with soluble cations that displace the complex from soil surfaces and thereby reduce or eliminate water repellency. This was confirmed by Alejandro Álvarez (2015) and Contreras-Pérez (2017). These researchers used solutions of sodium hydroxide to restore wettability to oilcontaminated soil, reducing water repellency by up to 75%.

Another reason for soil water repellency mentioned in the literature is forest fires (Ferreira et al., 2005). With more intense fires, soil water repellency becomes more severe and spatially uniform. In contaminated soils, water repellency is more common after catastrophic spills and fires or extended dry periods (Adams et.al. 2008a; Roy & McGill, 1998). This appears to be related to the production of more polar hydrocarbons from the fire itself, and/or the elimination of water from the soil due to evaporation, and the subsequent and intense binding between hydrocarbons and soil surfaces (without an intervening water layer impeding this binding).

Adams et al (2008a, 2015) also found that one of the consequences of soil water repellency was a reduction in field capacity. The hydrocarbons interfered in the interaction between soil particles (especially clays) and water due to the formation of a thin layer of the contaminant on the surfaces, thus reducing the ability to retain water. They also found a negative and lineal correlation between contaminant concentration and field capacity.

Likewise, other authors (Ávila Acosta, 2011; de la Cruz Morales, 2014; Marín García, 2012; Montero Vélez, 2016; Morales Bautista, 2014) have studied the impacts of diverse types of petroleum in different types of soil (Table 2). Among the impacts found, water repellency was common and was strongly associated with the type of petroleum as well as soil type, principally the type and amount of clay in the soil (Morales Bautista, 2014).

Although water repellency is more common in sandy soils (Roy & McGill, 1998), it can also occur in clayey soils. Marín García (2012) found water repellency in a Vertisol contaminated with light, medium and heavy crude (1-8%) and the repellency could be calculated according to the concentration and the type of oil (°API, also known as API degrees or API gravity - a classification system of the American Petroleum Institute). With light crude, the effects were very moderate (only slight repellency at 8%). However, with heavy petroleum, a strong repellency was found, even at a lower concentration (2%). The heavier crudes, contained more hydrocarbons with polar functional groups serving as chemical "bridges" between the SOM (which also had charged/polar functional groups) and the majority of (non-polar) hydrocarbons in the petroleum, thus enabling more a complete covering of the soil surfaces and more severe water repellency.

The clays, most prevalent in this soil (Vertisol), are smectites, with high shrink-swell capacity. The degree of water repellency was less in this soil than in a medium-textured soil with the same kind of clays (Fluvent) (Morales Bautista, 2014). Thus, with increasing amounts of smectite clays, the intensity of water repellency is reduced. A possible explanation: as the smectites shrink and swell, the thin layer of hydrocarbons on soil particles is ruptured, permitting more contact between the (wettable) mineral surfaces of the soil and water.

With respect to clayey soils with kaolinite, de la Cruz Morales (2014) found that in an Ultisol, the severity of water repellency increased with higher concentrations of crude, and with heavier crudes, coinciding with results reported by Ávila Acosta (2011) and Marín García (2012). Although the kind of clay predominant in this kind of soil (kaolinite) is not expandable and therefore generally has less surface area than in vertisols, they have more surface area than in sandy soils (Psamments), and tend to present water

Table 2

Soil	Petroleum	Concen- tration	Objetive	Scale	Reference
Psamment (Arenosol)	Light, Medium, Heavy and Extraheavy	1, 2, 4, and 8%	Evaluate petroleum type and concentration on soil fertility/ toxicity	Labor-atory	Ávila Acosta, 2011
Vertisol	Light, Medium, Heavy and Extraheavy	1, 2, 4, and 8%	Evaluate petroleum type and concentration on soil fertility/ toxicity	Labor-atory	Marín García, 2012
Psamment (Arenosol), Aquent (Gleysol) and Fluvent (Fluvisol)	Medium, and Heavy	0.25, 0.5, 1, 2, 4, and 8%	Evaluate petroleum weathering on soil properties	Experimen- tal patio (open air)	Ávila Acosta, 2014
Vertisol, Aquent (Gleysol) and Fluvent (Fluvisol)	Light, Medium, Heavy and Extraheavy	1, 2, 4, and 8%	Evaluate the type of petroleum (°API) vs. negative effects on soil fertility	Laboratory	Morales Bautista, 2014
Ultisol (Acrisol)	Light, Medium, Heavy and Extraheavy	1, 2, 4, and 8%	Evaluate petroleum type and concentration on soil fertility/ toxicity	Laboratory	de la Cruz Morales, 2014

Examples of studies related to the effects of petroleum on soil fertility

Pertanika J. Trop. Agric. Sc. 43 (2): 119 - 139 (2020)

repellency in an intermediate range. With light crude, the water repellency went from slight (1% oil) to severe (4% and 8% oil). With medium crude, at only 1% oil there was already severe water repellency and with heavy crude at 1% oil there was very severe water repellency. In general, there has been greater water repellency with heavier crudes than with lighter crudes and more water repellency at high concentrations of oil, but the degree of water repellency also depends upon the type and amount of clay in the soil (Table 3).

Water repellency is presented in its two most common manifestations: persistence and severity. Persistence refers to how long it takes a drop of water to penetrate dry soil. It is measured in seconds and reported as the Water Drop Penetration Time (WDPT).

Severity refers to how much surfactant is needed to overcome the water repellency,

using ethanol as a week surfactant. The Molarity Ethanol Drop (MED) value refers the concentration (molarity) of ethanol in water that permits a drop of solution to penetrate the soil in <10s. In general, soils with no or low clay contents (for example Psamments) have very little surface area, which is completely covered with oil even at low hydrocarbon concentrations, showing high persistence (long times for water penetration). As in Table 3, the Psamment showed extreme persistence and a severity classified as very severe. However, under more moderate hydrocarbon concentrations, this persistence is easily overcome by relatively low concentrations of surfactants, since very little surface area is involved (Adams et al., 2008b). Conversely, soils with high clay contents (such as Vertisols or clayey Aquents) tend to show much lower persistence, but once affected, much higher

Table 3

Crude oil	Type of Water Repellency	Quantity of clay and soil type					
		Very low (Psamment/ Arenosol)*	Medium (Fluvent/ Fluvisol)**	High (Vertisol, Aquent/ Gleysol)***	High (Ultisol/ Acrisol)****		
Light	WDPT	Extremeª	Null ^a	Null ^a	Extreme ^a		
	MED	Very severe ^b	Low ^b	Null ^b	Very severe ^b		
Medium	WDPT	Extreme ^a	Slight to strong ^a	Slight ^a	Strong to extreme ^a		
	MED	Very severe ^b	Low to severe ^b	Low to very severe ^b	Low to very severe ^b		
Heavy	WDPT	Extremeª	Slight to strong ^a	Slight to strong ^a	Extreme ^a		
	MED	Very severe ^b	Low to very severe ^{b}	Very severe ^b	Very severe ^b		
Extra- heavy	WDPT	Extreme ^a	Null to strong ^a	Null to strong ^a	Severe ^a		
	MED	Very severe ^b	Low to very severe ^{b}	Null to Very severe ^b	Very severe ^b		

Concept table on the degree of water repellency (WDPT and MED) with different types and quantities of clay

Note. *Ávila Acosta (2011), **Ávila Acosta (2014) and Morales Bautista (2014), ***Marín García (2012) and Morales Bautista (2014); ****de la Cruz Morales (2014), WDPT = water repellency persistence, MED = water repellency severity, a = water repellency persistence, b = water repellency severity

severity. This is especially pronounced in soils with 2:1 clays (expandable) due to the internal surface areas available in addition to the external surfaces (such as in Vertisols, Aquents, and to a lesser degree, Fluvents). Meanwhile, in clayey soils that are not expandable (in Ultisols, for example, with high kaolinite contents), the lack of internal surfaces in the clays appear to reduce the ability of the soil to overcome water repellency. Although not as repellent as soils without clays (Psamments), in comparison to alluvial soils, they are much more likely to develop both persistence and severity.

In a comparison between alluvial soils (Fluvent, a Vertisol and an Aquent), Morales Bautista (2014) found that the Vertisol and Aquent showed much less impact from petroleum to soil water repellency. The proposed reason was the shrink-swell capacity of the 2:1 clay being more abundant in the Vertisol and the Aquent. The frequent shrinking and swelling in these soils were postulated to break apart hydrocarbon laminates and expose hydrophilic soil surfaces, thus reducing water repellency. Therefore, soils with higher amounts of smectite clays tend to show less water repellency, congruent with that observed by Marín García (2012).

In summary, soils without clays (Psamments) are most vulnerable, followed by soils basically without 2:1 clays (Ultisols), while soils with moderate amounts of 2:1 clays (Fluvents) tend to have moderate water repellency when contaminated, and soils with abundant 2:1 clays (Vertisols and clayey Aquents) tend to have little to no water repellency when contaminated by petroleum hydrocarbons.

Compaction (Particle Agglomeration) in Clayey Soils

Hydrocarbons also result in the formation of aggregates caused by the viscosity of hydrocarbons adhered to particle surfaces (Marín García, 2012). Adams et al. (2008b) explained how the chemical structures of residual hydrocarbons might have "sticky" terminals that act as agglomeration agents, uniting fine particles (clays) into larger (sandsized) particles, causing soil compaction. During petroleum weathering, alcohols, keto-groups, aldehides and carboxylic acids, are produced, similar to the kinds of functional groups common in asphaltenes. These give the resulting hydrocarbon mixture strong binding characteristics. According to Montero Vélez (2016), contamination with petroleum mixtures with these kinds of compounds results in permeability changes and percolation of water through the soil (Figures 2c and 2d). A conceptual model of this is shown in Figure 4. As shown, the partially oxidized hydrocarbons play a crucial role in both the formation of hydrocarbon laminates and agglomeration of small particles into larger clusters.

Compaction results in increased bulk density and reduced pore spaces, reducing the movement of water and air, and limiting biological activities (Barik et al., 2011; Hajabbasi, 2016; Nawaz et al., 2013). In agricultural soils, compaction is caused by the constant movement of heavy machinery (Adams et al., 2008b; Palma-López et al., 2007), or by intensive hoof pounding by cattle.

Nonetheless, in soils with petroleum contamination, this problem intensifies. This is due to the sticky ends in asphaltenes, resins and polar compounds found in weathered oil that increases the viscosity of the oil and its adherence to soil, thus generating agglomeration between soil particles (Adams et al., 2008a, 2008b, 2015).

Nawaz et al. (2013) mentioned compaction as physical soil degradation causing changes in soil structure and the soil-water-air dynamic, as well as reduced plant growth from less root penetration, lowering crop production (Adams et al., 2015; Batey, 2009; Suuster, 2011; TrujilloNarcía et al., 2012). Likewise, Adams et al. (2015), found a 56% reduction in biomass production in petroleum-contaminated soil. This was attributed to compaction from the oil caused by the more polar compounds found in the petroleum hydrocarbon mixture (Batey, 2009).

Others, such as de la Cruz Morales (2014), Morales Bautista (2014), and Montero Vélez et al. (2016) found a tendency in petroleum-contaminated soils where the degree of the negative compaction impacts depended not only on the type of oil (light, medium and heavy) and its concentration, but also the type of soil, principally to the type and quantity of clays. Nawaz et al. (2013) showed that soil compaction varied based on the type of soil, principally, soil particle size. For example, soils with




Figure 4. Formation of hydrocarbon laminates on soil surfaces and particle agglomeration by petroleum. From the Litvina et al. (2003) conceptual model. a) formation of laminates and water repellency; b) agglomeration of small particles into larger clusters. Partially oxidized hydrocarbons are key to these interactions, forming chemical bridges between the soil organic matter and the mass of non-oxidized hydrocarbons, thus facilitating the laminates formation even at low concentrations (a). Also, due to their asphaltene-like nature, they are strong binders of particles into larger agglomerations at higher concentrations (b)

Pertanika J. Trop. Agric. Sc. 43 (2): 119 - 139 (2020)

kaolinites (for example Ultisols) tend to compact naturally, while soils with smectites (Vertisols, clayey Aquents, and to a lesser extent Fluvents) tend to expand (constant shrink-swell). Due to these different intrinsic properties of soil clays, industrially they find different uses. Kaolinites are used for the production of ceramics and bricks, while smectites are employed as agglomerating agents for heat resistant materials (Díaz Rodríguez & Torrecillas, 2002) and in the petroleum industry, for oil well sealers.

As mentioned, compaction problems can be more be severe with heavier crudes. de la Cruz Morales (2014) observed that in an Ultisol (1:1 clays), compaction problems seemed greater with heavier crudes, suggesting that the type and concentration of petroleum also plays an important role. Although potentially almost all soils could suffer compaction, in contaminated soils it appears to be much more problematic in Ultisols contaminated with heavy crude or weathered oil.

Toxicity in Clayey Soils

Some researchers (Ávila Acosta, 2011; de la Cruz Morales, 2014; Marín García, 2012; Montero Vélez, 2016; Morales Bautista, 2014) have found that the type of soil plays a key role in the toxic impact of chemical compounds spilled in soil. Petroleum is a complex mixture of compounds mostly containing hydrogen and carbon, but also small amounts of nitrogen, sulfur, oxygen and some metals. The hydrocarbons cause alterations in soil by several mechanisms: direct toxicity to soil organisms, reduction in soil humidity/nutrient availability, and changes to pH and salinity (Adams et al., 2008b). The toxicity varies according to the type of petroleum. The lighter hydrocarbon fractions (with lower molecular weight) are more toxic, while the heavier fractions (with higher molecular weight) present less toxicity (Adams et al., 2008b; Tang et al., 2011).

For example, Ávila Acosta (2011) found that in a Psamment, the toxicity of four kinds of petroleum increased with concentration. The most toxic contaminant was light crude at 2-8%, followed by medium crude at 8%, while heavy crude did not show toxicity even at the 8% level. Thus, the lighter fractions cause greater toxicity, and this diminishes as the oil type becomes heavier. However, Marín García (2012) found that in a Vertisol, light, medium, heavy and extra-heavy crudes did not produce toxicity at concentrations of 1-8%. These kinds of soils with 2:1 clays (smectites) have a much greater surface area and large shrink-swell capacity that provide for a higher adsorption. Likely, this characteristic mitigated toxicity, since the petroleum hydrocarbons were adsorbed onto the soil clays and therefore, less bioavailable. In contrast, Ávila Acosta (2011) found that in a Psamment, a coarse-textured soil with very low clay content (thus low surface area), much higher toxicities were found.

Likewise, de la Cruz Morales (2014) found that in an Ultisol, only light crude caused toxicity in concentrations of 2-8%, while the medium, heavy and extra-heavy crudes did not cause toxicity. In this kind of soil, the clays are not expandable (type 1:1), with a limited surface area. However, they do have greater surface area than sandy soils (like Psamments). This may help adsorb contaminants and thus show lower toxicity than that found by Ávila Acosta (2011). In these studies tendencies are observed: toxicity depends on the type of soil, with soils with very low quantities of clays (Psamment) showing the highest toxicity, kaolinite-rich soils (Ultisol) with intermediate toxicities, and smectite-rich soils (Vertisol) with relatively low toxicities.

Lastly, Morales Bautista (2014) found that among alluvial soils (Fluvent, Vertisol, and Aquent), the greatest toxicity was observed in the Fluvent contaminated with light and medium petroleum. At only 1% of light or medium crude, the Fluvent showed considerable toxicity, while the Vertisol and the Aquent did not show toxicity at this level. This is congruent with that reported by Marín García (2012) for a Vertisol. Likewise, Morales Bautista (2014) found that with increasing clay content, the toxicity decreased, as also found by Ávila Acosta (2011), Marín García (2012), and de la Cruz Morales (2014). These authors observed a tendency in which the soil texture played in important part in toxicity, such that among the alluvial soils, the most affected by toxicity was the soil with the least amount of clay, in contrast to the Vertisol and Aquent (with a high clay content).

Plant Yields in Clayey Soils

Although fertility is one of the soil qualities that leads to the necessary conditions for

plant development, this may be strongly affected by physical-chemical changes in soil. One of the principal causes is oil spills, which reduce plant yields. This effect was shown by Montero Vélez (2016), who observed a reduction in plant yield of Humidicola grass (*Brachiaria humidicola*) in several soils: Psamment, Fluvent, Vertisol, Aquent, and Ultisol, all contaminated with 1% of heavy crude. In these soils, reductions in pasture production were found to be 22%, 51%, 23%, 10%, and 67%, respectively.

Montero Vélez (2016) considered that the relative amount of reduction in plant yield was associated with the following: 1) the impact is relatively low in sandy soil (Psamment), basically without clay and few problems from compaction; 2) relatively low impacts in soils with large amounts of smectites (Vertisol, Aquent), in which the shrink-swell properties rupture hydrocarbon laminates that may form on the soil (thus mitigating problems from water repellency and compaction); and 3) relatively high impacts in soils with large amounts of fine particles other than smectites; silts in the Fluvent and kaolinte (+amorphous Fe/Al oxides) in the Ultisol.

In the last few years, other researchers have also carried out studies on the effect of petroleum on fertility in pastures. For example, Vázquez-Luna et al. (2010) found that high hydrocarbon concentrations damaged plants and reduced growth due to the hydrocarbons covering plant roots and interfering in nutrient uptake. Likewise, Hernández-Valencia et al. (2017) observed impacts in the germination of pastures

(Megathyrsus maximus and Urochloa brizantha) that was related to the type and concentration of petroleum. With higher °API (lighter oils), and higher concentrations, reduction in germination was more severe, due to the higher content of aromatics and saturates in the oil (more toxicity). Conversely, Barua et al. (2011), mentioned the inhibition of several herbaceous species (Axonopus compressus, Cynodon dactylon, Cyperus brevifolius, and Eclipta prostrate), and considered that it was due to: 1) reduced pore space in the soil that makes gas exchange more difficult; and 2) to the hydrophobic properties of petroleum covering seeds, acting as a physical barrier, reducing oxygen and water availability, and reducing gas interchange. This is in agreement with Osuji and Nwoye (2007): the partial covering of soil particles with hydrophobic hydrocarbons could reduce the soil water retention capacity (field capacity) due to a significant reduction in clay bonding.

Alternatively, Morales-Bautista et al. (2016) indicated that the relative amount of polar functional groups in the petroleum caused compaction-agglomeration, reduction in field capacity, reduction in cationic exchange capacity and the formation of soil water repellency. These functional groups are present principally in heavy and extra-heavy crude. These findings are in agreement with Adams et al. (2015) and Montero Vélez (2016), who observed a larger reduction in pasture biomass (*Brachiaria humidicola*) with increasing concentrations of extra-heavy crude. This

could be from soil compaction interfering with root penetration, reducing the capacity of the pasture to obtain sufficient moisture and nutrients. Likewise, Oyedeji et al. (2012) mentioned the reduction in plant height and thickness (*Abelmoschus esculentus*) in contaminated soil that could be due to the lack of available water, and thus the mobility and absorption of plant nutrients.

Méndez-Natera et al. (2007) found that petroleum covered root surfaces in a thin layer, altering the absorption of water and nutrients, and reducing plant growth (reduction in respiration and photosynthesis rates). In this sense, some research confirms that the light fraction of petroleum (naphtha) is 20 times more toxic than the heavy fraction (Chaineau et al., 1997). However, Ferrera-Cerrato (1995) mentioned that some plant species could grow in hydrocarbon contaminated soils, and furthermore, actively contributed to hydrocarbon degradation in the rhizosphere. Likewise, Zavala-Cruz et al. (2005) mentioned that pastures had phytoremediation potential. Their adaptation to petroleum-contaminated soil was able to reduce the total petroleum hydrocarbon (TPH) content by 48% after 3.5 months of cultivation with Humidicola grass (Brachiaria humidicola) in two soils, an anthropic Entisol and an Ultisol, with Aleman (German) grass (Echinochloa polystachya (H. B. K.) Hitchcok) in an Aquent, and with Egyptian grass (Brachiaria mutica (Forksskal) Stapf). Thus, measurement of plant growth in contaminated soils may provide better knowledge of the degree of soil fertility impacts.

Artificial Soil for Systematic Investigation of Soil Clay - Petroleum Interactions (Strategy)

Many research gaps exist in our understanding of how clays influence soil fertility in petroleum-contaminated soils. No current information can thoroughly explain how the type and concentration of clays affect plant yields in petroleumcontaminated soils. Although previous studies showed a tendency in the behavior of water repellency, compaction, toxicity and plant yield concerning the type and quantity of soil clays, these were observed in natural soils. By studying natural soils, a more precise evaluation is made of the type and magnitude of the impacts caused by petroleum in regional soils of interest. None-the-less, these are limited by the type and quantity of clays in naturally occurring soils in a particular region. To date, there has been no systematic study of how the kind and amount of clay affect common problems in petroleum-contaminated soils. The studies on natural soils do not allowing for a systematic evaluation, where the type and quantity or soil clay can be varied, to determine with greater certitude, how clays influence the mitigation (or exacerbation) of impacts in contaminated soils.

The formation of soil is very complex (Zavala-Cruz et al., 2011), and generates a heterogeneous distribution of organic compounds, minerals, water and gases. This complicates the understanding of the processes that are carried out in the soil and the interactions between components (Guenet et al., 2011). This is because it is

impossible to manipulate the proportions of the different components that interact with each other in a natural soil. However, by constructing an artificial soil, one can better understand the interactions in a systematic manner.

To determine how, and in what degree, the type and quantity of soil clay affects water repellency, compaction, toxicity and plant yield with greater certainty and precision, and thus to overcome the research gap, it is necessary to study an artificial soil system. In such a system, the type and quantity of soil clay can be controlled, as well as the quantity of sand and organic matter. In this way, the interactions between the diverse petroleum types and the different types of soil can be better understood. The information generated by such a study could be a useful tool for decision making in remediation projects, and to establish soil restoration criteria and techniques.

On the international level, several authors had conducted studies with artificial soils to systematically study toxicity of different contaminants, and in which at least one soil component was controlled (De Silva & van Gestel, 2009; Shanmugasundaram et al., 2014). Other research had focused on using artificial soils as a tool for analyzing and better understanding biological processes in soil, systematically modifying at least one variable of interest (Ellis, 2004; Guenet et al., 2011). It is worth mentioning that there already exist methods for the preparation of artificial soils, proposed by various agencies, including the American Society for Testing and Materials (ASTM) (2004), the International Organization for Standardization (ISO) (1993, 1998), the Organization for Economic Co-operation and Development (OECD) (1984), the United State Environmental Protection Agency (USEPA) (1989) that are used for acute and subchronic toxicity bioassays. One advantage of making an artificial soil is that it allows for the creation of an environment with characteristic that are similar to those present in natural soils (Ellis, 2004; Saberi et al., 2018). Furthermore, such systems can be used to evaluate future contamination scenarios such as petroleum spills.

The components of a systematic study to evaluate the interaction between clays and impacts to soil could include a system similar to one of the currently used methods for making artificial soil, for example that proposed by the OECD (Protocol No. 207, OECD 1984). According to the OECD, artificial soil is defined as a mixture of 70% fine quartz sand (50% of the particles between 0.05 - 0.2mm), 20% kaolinite clay and 10% *Sphagnum* moss, finely crushed (Hofman et al., 2009). This artificial soil was developed to be a standardized medium "similar to soil and was introduced as a substrate for acute toxicity test with earthworms (Hofman et al., 2009).

Based on this method, modifications could be included to study the impacts of petroleum in soil, according to the type and quantity of clays, as well as the type and concentration of petroleum (see Table 4).

By systematically varying the amount and type of clay in the artificial soil, as well as the type and concentration of petroleum in the soil, the role that clays play with respect to water repellency, field capacity, toxicity and plant yield can be determined. Some overall tendencies may be found that predict what kinds of soils are most vulnerable, what remediation criteria are most important to restore, and what could be the most effective remediation or restoration techniques. As seen by Montero Vélez (2016), for vulnerable soils (for example Ultisols) the concentrations of heavy crude that do not limit plant growth are very, very

Table 4

Independent Dependent Constants Method Variables Variables Quantity and type of Type of clay Water repellency MED, WDPT, FC (Adams et al., (kaolinite or organic matter (10% and field capacity 2008a) smectite) Sphagnum moss) Quantity of clay Type and quantity of sand Compaction Penetrometer (American Society of Agricultural and Biological (percent to complete 100%) Engineers [ASABE], 1999) Type of crude Acute toxicity Direct contact modification of petroleum (light, (earthworm OECD (Domínguez-Rodríguez et medium, heavy) bioassay) al., 2020) Plant yield Concentration of Brachiaria humidicola grass petroleum biomass (Montero Vélez, 2016)

Experimental design for use of artificial soil in the evaluation of clay-petroleum interactions in contaminated soil (proposed)

low (<100 mg Kg⁻¹) and not technically achievable or economically feasible. A better strategy may be to develop techniques to overcome the soil impacts (by adding soil conditioners, for example) rather than reduce the hydrocarbon concentration.

Additionally, the results of this kind of systematic study will need to be compared with real regional soils and validated under field conditions. Such scale-ups may provide additional information to better understand and improve the conceptual or descriptive models developed using the artificial soils.

CONCLUSION

The negative impacts of crude oil on soil fertility in terms of toxicity, soil water repellency and plant yields depend not only on the type and concentration of oil spilled, but also on the type and quantity of soil clay. There is abundant circumstantial evidence in the published literature on soil compaction and the formation of soil water repellency in petroleum-contaminated soil. In soils with higher contents of expandable clays (smectites), these kinds of impacts tend to be less with fewer problems for soil fertility. These investigations have all been carried out on natural soils; however, there is a need for a systematic study in which the type and amount of soil clay can be experimentally controlled, using an artificial soil system.

ACKNOWLEDGEMENTS

The authors would like to thank the Remediation Laboratory of the Universidad Juárez Autónoma de Tabasco for facilities and recompilation of information presented in this article. Likewise, to Ms. Francisco J. Guzmán-Osorio and Dr. Eduardo Baltierra-Trejo for revision of early versions of the manuscript and thoughtful suggestions for its improvement.

REFERENCES

- Adams, R. H., Álvarez-Ovando, A. L., & Castañón, N. (2015). Efecto de la concentración de hidrocarburos sobre la producción del pasto (*Brachiaria humidicola*) en Texistepec, Veracruz [Effect of hydrocarbon concentration on pasture (*Brachiaria humidicola*) production in Texistepec, Veracruz]. *International Journal* of Experimental Botany, 84(1), 222-232.
- Adams, R. H., Zavala-Cruz, J., & Morales-García, F. (2008a). Concentración residual de hidrocarburos en suelos del trópico II: Afectación a la fertilidad y su recuperación [Residual concentration of hydrocarbons in soils from the tropics II: Effects on fertility and recovery]. *Interciencia*, 33(7), 483–489.
- Adams, R. H., Guzmán-Osorio, F. J., & Zavala-Cruz, J. (2008b). Water repellency in oil contaminated sandy and clayey soils. *International Journal of Environmental Science and Technology*, 5(4), 445–454.
- Akinwumi, I. I., Diwa, D., & Obianigwe, N. (2014). Effects of crude oil contamination on the index properties, strength and permeability of lateritic clay. *International Journal of Applied Sciences* and Engineering Research, 3(4), 816-824.
- Alejandro Álvarez, L. A. (2015). Aplicación secuencial de la tecnología desorción alcalina para remediar un suelo arenoso hidrofóbico contaminado con petróleo crudo procedente de Bemidji, Minesota (Tesis de Maestría) [Sequential application of alkaline desorption technology for remediation of a hydrophobic

sandy soil contaminated with crude petroleum from Bemidji, Minnesota (Master's thesis)], Universidad Autónoma de Tabasco, México.

- American Society for Testing and Materials. (2004). Standard guide for conducting laboratory soil toxicity or bioaccumulation test with the lumbricid earthworm Eisenia fetida. Retrieved July 13, 2018, from https://www.astm.org/ DATABASE.CART/HISTORICAL/E1676-04. htm
- American Society of Agricultural and Biological Engineers. (1999). Soil cone penetrometer. Retrieved July 13, 2018, from https://elibrary.asabe.org/abstract. asp?aid=44232&t=2&redir=&redirType=
- Ataikiru, T. L., & Okerentugba, P. O. (2018). Bioremediation of bonny light crude oil polluted soil by bioaugmentation using yeast isolates (*Candida adriatica* ZIM 2468 and *Candida taoyuanica* MYA-4700). International Research Journal of Public and Environmental Health, 5(4), 52-61.
- Ávila Acosta, C. R. (2011). Efectos de los hidrocarburos del petróleo en la fertilidad y toxicidad del suelo Arenosol (Tesis de Licenciatura) [Effects of petroleum hydrocarbons on the fertility and toxicity of Arenosol soil (Bachelor's thesis)], Universidad Juárez Autónoma de Tabasco, México.
- Ávila Acosta, C. R. (2014). Efectos de la intemperización en las propiedades fisicoquímicas del suelo contaminado con petróleo crudo (Tesis de Maestría) [Effects of weathering on the physiochemical properties of crude oil-contaminated soil (Master's thesis)], Universidad Juárez Autónoma de Tabasco, México.
- Barik, K., Canbolat, M. Y., Yanik, R., & Rafiq Islam, K. (2011). Compressive behavior of soil as affected by aggregate size with different textures in Turkey. *The Journal of Animal and Plant Sciences*, 21(2), 186-192.

- Barua, D., Buragohain, J., & Kanta, S. S. (2011). Impact of Assam petroleum crude oil on the germination of four crude oil resistant species. *Asian Journal of Plant Science and Research*, 1(3), 68-76.
- Batey, T. (2009). Soil compaction and soil management - A review. Soil Use and Management, 25(4), 335–45.
- Chaineau, C. H., Morel, J. L., & Oudot, J. (1997). Phytotoxicity and plant uptake of fuel oil hydrocarbons. *Journal of Environmental Quality*, 26(6), 1478-1483.
- Contreras-Pérez, M. G. (2017). Desorción alcalina con adición de cachaza de caña para a remediación de un suelo arenoso hidrofóbico contaminado con hidrocarburos (Tesis de Maestría) [Alkaline desorption with the addition of cane cacha for the remediation of a hydrophobic sandy soil contaminated with hydrocarbons (Master's thesis)], Universidad Autónoma de Tabasco, México.
- de la Cruz Morales, L. A. (2014). Evaluación integral y sistemática de la contaminación de un suelo Acrisol con petróleo crudo (Tesis de Licenciatura) [Integral and systematic evaluation of contamination in an Acrisol soil with crude petroleum (Bachelor's thesis)], Universidad Juárez Autónoma de Tabasco, México.
- De Silva, P. M. C. S., & van Gestel, C. A. M. (2009). Development of an alternative artificial soil for earthworm toxicity testing in tropical countries. *Applied Soil Ecology*, 43(2-3), 170–174.
- DeBano, L. F. (2000). Water repellency in soils: A historical overview. *Journal of Hydrology*, 231, 4–32.
- Dekker, L. W., & Ritsema, C. J. (2000). Wetting patterns and moisture variability in water repellent dutch soils. *Journal of Hydrology*, 231, 148–164.

- Díaz Rodríguez, L. A., & Torrecillas, R. (2002). Arcillas cerámicas: Una revisión de sus distintos tipos, significados y aplicaciones [Ceramic clays: A review of distinct types, importance and applications]. *Boletín de la Sociedad Española de Cerámica y Vidrio*, 41(5), 450-470.
- Doerr, S. H., Shakesby R. A., & Walsh, R. P. D. (2000). Soil water repellency: Its causes characteristics and hydro-geomorphological significance. *Earth-Science Reviews*, 51(1-4), 33-65.
- Domínguez-Rodríguez, V. I., & Adams, R. H. (2011). Restoration of hydrocarbon contaminated water-repellent soil: Novel alkaline desorptionorganic amendment treatment process. In K. Sublette & J. Veil (Eds.), Proceedings of the 18th Annual International Petroleum and Biofuels Environmental Conference (pp. P1-2). Tulsa, USA: The University of Tulsa.
- Domínguez-Rodríguez, V. I., Adams, R. H., Sánchez-Madrigal, F., Pascual-Chablé, J. D., & Gómez-Cruza, R. (2020). Soil contact bioassay for rapid determination of acute toxicity with *Eisenia fetida. Heliyon*, 6(1), e03131.
- Ellis, R. J. (2004). Artificial soil microcosms: A tool for studying microbial autecology under controlled conditions. *Journal of Microbiological Methods*, 56(2), 287–290.
- Ferreira, A. J. D., Coelho, C. O. A., Boulet, A. K., Leighton-Boyce, G., Keizer, J. J., & Ritsema, C. J. (2005). Influence of burning intensity on water repellency and hydrological processes at forest and sites in Portugal. *Australian Journal* of Soil Research, 43(3), 327-336.
- Ferrera-Cerrato, R. (1995). Efecto de rizosfera. In R. Ferrera-Cerrato & J. Pérez-Moreno (Eds.), Agromicrobiología: Elemento útil en la agricultura sustentable (pp. 36-55) [Rhizosphere effect. In R. Ferrera-Cerrato & J. Pérez-Moreno (Eds.), Agro-microbiology: Useful element in sustainable agriculture

(pp. 36-55)]. Montecillo, México: Colegio de Postgraduados.

- Guenet, B., Leloup, J., Hartmann, C., Barot, S., & Abbadie, L. (2011). A new protocol for an artificial soil to analyse soil microbiological processes. *Applied Soil Ecology*, 48(2), 243– 246.
- Guzmán-Osorio, F. J., & Adams, R. H. (2015). Mitigation of water repellency in the treatment of contaminated muds using the chemical– biological stabilization process. *International Journal of Environmental Science and Technology*, 12(6), 2071–2078.
- Hajabbasi, M. A. (2016). Importance of soil physical characteristics for petroleum hydrocarbons phytoremediation: A review. *African Journal of Environmental Science and Technology*, 10(11), 394–405.
- Hernández-Valencia, I., & Mager, D. (2003). Uso de Panicum maximum y Brachiaria brizantha para fitorremediar suelos contaminados con un crudo de petróleo liviano [Use of Panicum maximum and Brachiaria brizantha for phytoremediation of soils contaminated with a light crude oil]. Bioagro, 15(3), 149-155.
- Hernández-Valencia, I., Lárez, L. M., & García, J. V. (2017). Evaluación de la toxicidad de un suelo contaminado con diferentes tipos de crudos sobre la germinación de dos pastos tropicales [Evaluation of toxicity in soil contaminates with different crudes with respect to germination in tropical pastures]. *Bioagro*, 29(2), 73-82.
- Hofman, J., Hovorková, I., & Machát, J. (2009). Comparison and characterization of OECD artificial soils. In H. Moser & J. Römbke (Eds.), *Ecotoxicological characterization of waste* (pp. 223-229). New York, NY: Springer.
- International Energy Agency. (2016). Atlas of energy: Crude oil production. Retrieved August 10, 2019, from http://energyatlas.iea.org/#!/ tellmap/-1920537974/0

- International Organization for Standardization. (1993). Soil quality, effect of polluntants on earthworms (Eisenia fetida). Part 1: Determination of acute toxicity using artificial soil substrate. Retrieved February 25, 2018, from https://www.iso.org/obp/ ui/#iso:std:iso:11268:-2:ed-2:v1:en
- International Organization for Standardization. (1998). Soil quality, effect of polluntants on earthworms (Eisenia fétida). Part 2: Determination of effects on reproduction. Retrieved February 25, 2018, from https:// www.iso.org/obp/ui/#iso:std:iso:11268:-2:ed-2:v1:en
- Jaramillo, D. F. (2006). Repelencia al agua en suelos: Una síntesis [Water repellency in soils: A synthesis]. Revista de la Academia Colombiana de Ciencias Exactas, Físicas y Naturales, 30(115), 215-232.
- Li, X., Feng, Y., & Sawatsky, N. (1997). Importance of soil-water relations in assessing the endpoint of bioremediated soils. *Plant Soil*, 192(2), 219-226.
- Litvina, M., Todoruk, T. R., & Langford, C. H. (2003). Composition and structure of agents responsible for development of water repellency in soils following oil contamination. *Environmental Science and Technology*, 37(13), 2883-2888.
- Louisiana Department of Nature Resources. (1986). Title 43 Natural resources part XIX. Office of conservation—General operations: Subpart 1. Statewide order No. 29-D1. Retrieved June 22, 2018, from http://www.dnr.louisiana.gov/ assets/OC/43XIX_June2010.pdf
- Marín García, D. C. (2012). Evaluación del impacto a la fertilidad del suelo Vertisol por los hidrocarburos del petróleo (Tesis de Maestría) [Evaluation of impact on fertility to a Vertisol

soil by petroleum hydrocarbons (Master's thesis)], Universidad Juárez Autónoma de Tabasco, México.

- Marín-García, D. C., Adams, R. H., & Hernández-Barajas, R. (2015). Effect of crude petroleum on water repellency in a clayey alluvial soil. *International Journal of Environmental Science* and Technology, 13(1), 55–64.
- McMillen, S., Smart, R., & Bernier, R. (2002). Biotreating E and P wastes: Lessons learned from 1992-2002. Retrieved August 12, 2018, from http://www.semanticscholar.org/ paper/BIOTREATINGE%2PWASTE%3A-L E S S O N S - L E A R N E D - F R O M -McmillenZer nier/8685e073db584e7 297230c9561dcb40de2c89ac6
- Méndez-Natera, J., Salazar-Garantón, R., & Velásquez, A. (2007). Efecto del derrame petrolero simulado y la aplicación de un remediador sobre la germinación de semillas y desarrollo de plántulas en algodón (*Gossypium hirsutum* L.) y quinchoncho (*Cajanus Cajan* (L.) Millsp.) [Effect of a simulated petroleum spill and application of a remediator on the seed germination and seedling development in cotton (*Gossypium hirsutum* L.) and quinchoncho (*Cajanus Cajan* (L.) Millsp.)]. *Revista Tecnológica ESPOL*, 20(1), 209-214.
- Michelsen, T. C., & Petito Boyce, C. (1993). Cleanup standards for petroleum hydrocarbons. Part 1. Review of methods and recent developments. *Journal of Soil Contamination*, 2(2), 1-16.
- Montero Vélez, J. P. (2016). Rendimiento vegetal y actividad microbiana en suelos contaminados por petróleo en el trópico mexicano (Tesis de Licenciatura) [Plant productivity and microbial activity in soils contaminated by petroleum in the Mexican tropics (Bachelor's thesis)], Universidad Juárez Autónoma de Tabasco Villahermosa, México.

- Morales Bautista, C. M. (2014). Evaluación de la contaminación con hidrocarburos del petróleo sobre suelos aluviales del trópico mexicano (Tesis de Doctorado) [Evaluation of petroleum hydrocarbon contamination on alluvial soils in the Mexican tropics (Doctor's thesis)], Universidad Juárez Autónoma de Tabasco, México.
- Morales-Bautista, C. M., Adams, R. H., Hernández-Barajas, J. R., Lobato-García, C. E., & Torres-Torres J. G. (2016). Characterization of fresh and weathered petroleum for potential impacts to soil fertility. *International Journal of Environmental Science and Technology*, 13(11), 2689–2696.
- Nawaz, M. F., Bourrié, G., & Trolard F. (2013). Soil compaction impact and modelling. A review. *Agronomy for Sustainable Development*, 33(2), 291–309.
- Ndimele, P. E., Saba, A. O., Ojo, D. O., Ndimele, C. C., Anetekhai, M. A., & Erondu, E. S. (2018). Remediation of crude oil spillage. In P. E. Ndimele (Ed.), *The political ecology of oil and gas activities in the Nigerian aquatic ecosystem* (pp. 369-384). Lagos, Nigeria: Academic Press.
- Organization for Economic Co-operation and Development. (1984). OECD guideline for testing chemicals: Earthworm, acute toxicity tests. Retrieved February 25, 2018, from http://www.oecd.org/chemicalsafety/riskassessment/1948293.pdf
- Osuji, L. C., & Nwoye, I. (2007). An appraisal of the impact of petroleum hydrocarbons on soil fertility: The Owaza experience. *African Journal of Agricultural Research*, 2(7), 318– 324.
- Oyedeji, A. A., Adebiyi, A. O., Omotoyinbo, M. A., & Ogunkunle, C. O. (2012). Effect of crude oilcontaminated soil on germination and growth performance of *Abelmoschus esculentus* L.

Moench — A widely cultivated vegetable crop in Nigeria. *American Journal of Plant Sciences*, *3*(10), 1451-1454.

- Palma-Cruz, F. de J., Pérez-Vargas, J., Rivera Casado, N. A., Gómez Guzmán, O., & Calva-Calva, G. (2016). Phytoremediation potential and ecological and phenological changes of native pioneer plants from weathered oil spill-impacted sites at tropical wetlands. *Environmental Science and Pollution Research*, 23(16), 16359-16371.
- Palma-López D. J., Cisneros Domínguez J., Moreno Cáliz, E., & Rincón-Ramírez, J. A. (2007). Suelos de Tabasco: Su uso y manejo sustentable (3^{ra} ed.) [Soils of Tabasco: Their use and sustainable management (3rd ed.)]. Montecillo, México: Colegio de Postgraduados.
- Quiñones-Aguilar, E. E., Ferrera-Cerrato, R., Gavi-Reyes, F., Fernández-Linares, L., Rodríguez-Vázquez, R., & Alarcón, A. (2003). Emergencia y crecimiento de maíz en un suelo contaminado con petróleo crudo [Emergence and growth of maize in a soil contaminated with crude petroleum]. Agrociencia, 37(6), 585-594. -
- Roy, J. L., & McGill, W. B. (1998). Characterization of disaggregated nonwettable surface soils found at old crude oil spill sites. *Canadian Journal of Soil Science*, 78(2), 331–334.
- Rubel, F., & Kottek, M. (2010). Observed and projected climate shifts 1901–2100 depicted by world maps of the Köppen-Geiger climate classification. *Meteorologische Zeitschrift.* 19(2), 135-141. doi: 10.1127/0941-2948/2010/0430
- Saberi, N., Aghababaei, M., Ostovar, M., & Mehrnahad, H. (2018). Simultaneous removal of polycyclic aromatic hydrocarbon and heavy metals from an artificial clayey soil by enhanced electrokinetic method. *Journal of Environmental Management*, 217, 897–905.

Gerónimo Álvarez-Coronel, Verónica-Isidra Domínguez-Rodríguez, Randy Howard Adams, David Jesús Palma-López and Joel Zavala-Cruz

- Secretaria de Medio Ambiente y Recursos Naturales. (2013). Límites máximos permisibles de hidrocarburos en suelos y las especificaciones para su caracterizacion y remediación [Maximum permissible limits of hydrocarbons in soils and specifications for their characterization and remediation]. Retrieved August 18, 2018, from http://www.dof.gob.mx/ nota_detalle. php?codigo=5313544&fecha=10/09/2013
- Shanmugasundaram, R., Jeyalakshmi, T., Mohan, S. S., Saravanan, M., Goparaju, A., & Balakrishna, M. P. (2014). Coco peat - An alternative artificial soil ingredient for the earthworm toxicity testing. *Journal of Toxicology and Environmental Health Sciences*, 6(1), 5–12.
- Suuster, E., Ritz, C., Roostalu, H., Reintam E., Kõlli R., & Astover, A. (2011). Soil bulk density pedotransfer functions of the humus horizon in arable soils. *Geoderma*, 163(1-2), 74–82.
- Tang, J. C., Wang, M., Wang, F., Sun, Q., & Zhou, Q. (2011). Eco-toxicity of petroleum hydrocarbon contaminated soil. *Journal of Environmental Sciences*, 23(5), 845–851.
- Trujillo-Narcía, A., Rivera-Cruz, M. C., Lagunes-Espinoza, L. C., Palma-López, D., Soto-Sánchez, S., & Ramírez-Valverde, G. (2012). Efecto de la restauración de un Fluvisol contaminado con petróleo crudo [Effect of restoration of a Fluvisol contaminated with crude petroleum]. *Revista Internacional de Contaminación Ambiental*, 28(4), 361-374.
- United State Environmental Protection Agency. (1989). Protocols for short-term toxicity screening of hazardous wastes sites. Retrieved August 15, 2019, from https://nepis.epa.gov/ Exe/ZyPDF.cgi/2000HUXX.PDF?Dockey=2 000HUXX.PDF
- United States Department of Agriculture. (2014). *Keys to soil taxonomy*. Retrieved August 08, 2019, from https://www.nrcs.usda.gov/Internet/ FSE _DOCUMENTS/nrcs142p2_051546.pdf

- Vázquez-Luna, D., Castelán-Estrada, M., Rivera-Cruz, M. C., Ortiz-Ceballos, A. I., & Izquierdo, R. F. (2010). Crotalaria incana L. y Leucaena leucocephala Lam. (Leguminosae): Especies indicadoras de toxicidad por hidrocarburos del petróleo en suelo [Crotalaria incana L. and Leucaena leucocephala Lam. (Leguminosae): Species indicators of toxicity from petroleum hydrocarbons in soil]. Revista Internacional de Contaminación Ambiental, 26(3), 183-191.
- Walter, O. A., & Omasirichi, A. (2015). Effect of waste engine oil contamination on geotechnical properties of clay soil. *European International Journal of Science and Technology*, 4(8), 28-38.
- World Reference Base for Soil Resource. (2014). International soil classification system for naming soils and creating legends for soil maps. Retrieved August 31, 2018, from http:// www.fao.org/3/i3794en/I3794en.pdf
- Yudono, B., Said, M., Sabaruddin, Napoleon, A., & Utami, M. B. (2010). Kinetics of petroleumcontaminated soil biodegraded by an indigenous bacteria *Bacillus megaterium*. *HAYATI Journal* of Biosciences, 17(4), 155–160.
- Zavala-Cruz, J., Gavi-Reyes, F., Adams-Schroeder, R. H., Ferrera-Cerrato, R., Palma-López, D. J., Vaquera-Huerta, H., & Domínguez-Ezquivel, J. M. (2005). Oil spills on soils and adaptation of tropical grass in Activo Cinco Presidentes, Tabasco, Mexico. *Terra Latinoamericana*, 23(3), 293-302.
- Zavala-Cruz, J., Palma-López, D. J., Fernández Cabrera, C. R., López Castañeda, A., & Shirma, T. E. (2011). Degradación y conservación de suelos en la cuenca del Río Grijalva, Tabasco (1^{ra} ed.) [Degradation and conservation of soils in the watershed of the Grijalva River, Tabasco (1st ed.)]. Montecillo, México: Colegio de Postgraduados.